

PF30 Road

INSTALLATION

PF30 Road TO PRAXIS M30 TWIST-FIT BB System

TRIPEAK Product NO. EMA-PF3028-PW★TF12



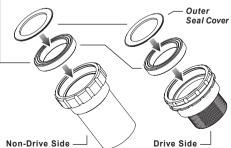




Bearing Options

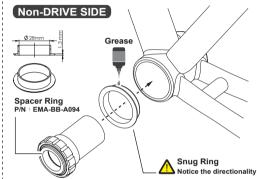
★ SB (Steel Bearing) / ★ CB (Ceramic Bearing) • Bearing Size : 30 X 42 X 7mm (6806-2RS)

Replacement Bearing set TRIPEAK item NO. SB : EMA-HP6806-2RS / CB : EMA-JC6806-2RS



Step 1

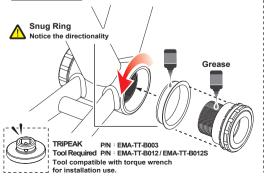
PRESS IN



Step 2

TWIST-LOCK

DRIVE SIDE Cup set lock to 30Nm



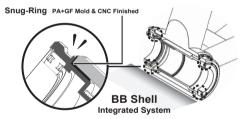
1

M NOTICE

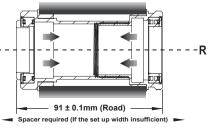
 To install TRiPEAK Bottom Bracket, we strongly recommend that you have a trained bicycle mechanic at your local bike shop.

BOTTOM BRACKET

- Do not alter this product in any way as it can cause unseen damage.
 Any modifications to this product will void the warranty.
- Make sure with the crankset are firmly attached to the bottom bracket.
 Improperly attached cranks can become detached from the BB set.
- When cleaning the bottom bracket set, only use mild soap and water.
 Never spray with high-pressure water. It will cause BB cup internal water ingress and influencing the bearing rolling lifetime.
- If you have any questions or concerns about this product
 Please feel free to contact us. E-mail:info@tripeakbearing.com



Installed-Width



www.tripeakbearing.com